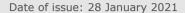
Quarterly general investor report

Kagiso Top 40 Tracker Fund December 2020

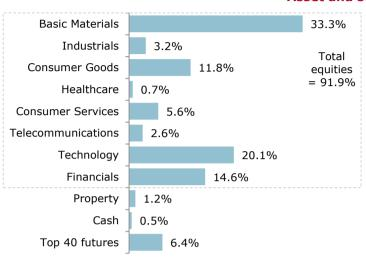


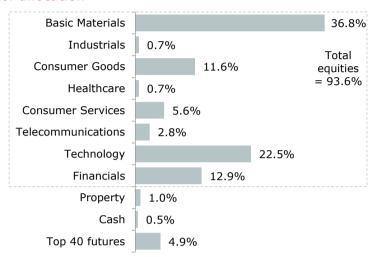


Quarter ended December 2020

Quarter ended September 2020

Asset and sector allocation





Top 10 equity holdings

Naspers	18.2%	Naspers	20.0%
BHP Group	11.9%	BHP Group	12.1%
Richemont	9.8%	Richemont	9.1%
Anglo American	8.6%	Anglo American	8.0%
FirstRand	3.6%	FirstRand/RMB	3.0%
Sibanye Stillwater	2.5%	Anglogold Ashanti	2.9%
Mondi	2.4%	Gold Fields	2.8%
Standard Bank	2.4%	Mondi	2.8%
Impala Platinum	2.2%	Prosus	2.6%
British American Tobacco	2.1%	British American Tobacco	2.4%
Total	63.7%	Total	65.7%

R101.44 million **Fund size NAV** 7 299.52 cpu

Income distributions 31 December 2020 44.82 cpu 30 June 2020 84.41 cpu **Number of participatory interests** 1,389,733

Key indicators

Equity markets (total return)	Quarterly change
MSCI World Index (USD)	14.0%
MSCI Emerging Market Equity (US Dollar return)	19.7%
FTSE/JSE All Share Index	9.8%
FTSE/JSE Resources Index	7.9%
FTSE/JSE Financials Index	20.1%
FTSE/JSE Industrials Index	6.8%
Commodities and currency	Quarterly change
Commodities and currency Platinum (\$/oz)	Quarterly change 20.0%
•	, ,
Platinum (\$/oz)	20.0%
Platinum (\$/oz) Gold (\$/oz)	20.0% 0.7%

Policy objective The fund adhered to the policy objective as stated in the Supplemental Deed Additional information Please read this quarterly investment report in conjunction with the minimum disclosure document for the fund

Invest with us Website www.kagisoam.com Client service 0800 864 418 Email clientservice@kagisoam.com Fax 088 021 671 3112